

Wireless Handheld Color Ultrasonic Diagnostic Device

Your Unlimited Personal Ultrasound









VINNO Technology (Suzhou) Co., Ltd.

5F, A Building, No.27 Xinfa Rd, Suzhou Industrial Park, 215123, China

Tel: +86 512 62873806 Fax: +86 512 62873801 E-Mail: vinno@vinno.com URL: www.vinno.com

VINNO reserves the right to make changes to product specifications at any time.







Scan to Download the Wireless Ultrasound APP

The New Device Generation Knows Your Needs Better

VINNO P Series with its outstanding innovative ideas and high integrated design scheme achieves a number of key areas of breakthroughs. It creates a new generation of smaller system shape, more powerful performance and is suitable for a variety of clinical scenarios.

The 2nd generation ultrasound P Series, to the greatest extent possible, provides assist for doctors in efficient and sustainable clinical diagnostic support.





IPX7 level of water-proof protection, enables to a wider environmental use.





High-performance wireless data transfer to avoid data delay and loss.





Detachable long-life lithium battery, unlimited reload-cycles, no waiting when use.





Supports both, internal and external puncture guidance, accurate positioning to minimize clinical risks.



Big Heart in A Small Body

Wide Range of Probe Frequency Support

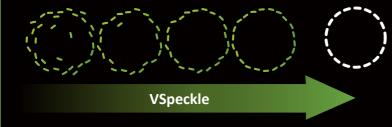
The system can perform multiple frequencies in a wide range of 2-16 MHz to cover the human body from shallow to deep tissue areas. The maximum supported scanning depth is 36cm.

Get An Image You Can Trust

VINNO P Series adopts VINNO first advanced high performance wireless data transmission and processing platform with enhanced large data volume.

Acquisition and real-time processing by avoiding image transmission delay and data loss problems to ensure that diagnostic information is not distorted. The professional software package supports a powerful data post-processing capability.





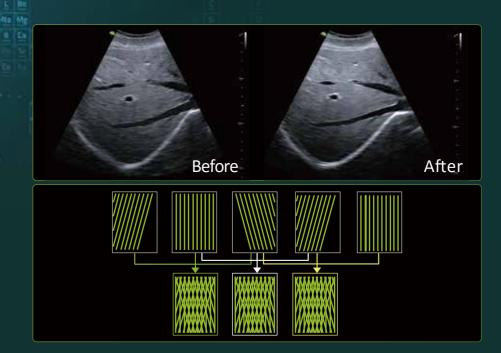
VSpeckle The Speckle-noise Cancellation Algorithm

VSpeckle can support multi-level image raw data processing to continuously enhance image tissue boundaries and reduce speckle noise and tissue artifacts.

The system supports adjustable parameters levels (0-6) and presents the user with more image style display options.

VFusion The Spatial Composite Imaging Technology

Through the acquisition of image data from different spatial angles for super-position fusion processing, VFunion greatly enriches the image information, improves the overall contrast resolution and significantly suppresses the noise level.

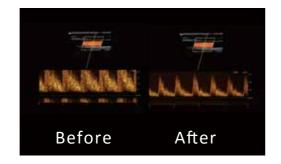


Efficient and Intelligent Technology to Improve Excellence VINNO P Series provides a variety of convenient quick operationand measurement tools to keep you focused on your patient. Addressing professional needs at the same time, it makes daily work more efficient and easier and continues to provide more satisfying solutions.



Automatic Optimization

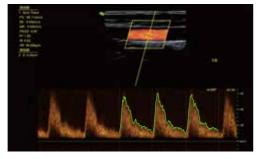
One-click operation, quickly reach the optimal display, saving operation time.





Auto Doppler Trace

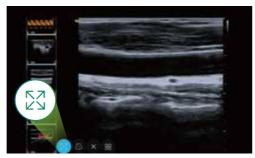
Supports automatic envelope measurement of spectral Doppler data in real-time and frozen images, and quickly provides users with accurate measurement results.





Full Screen

One-click real-time full-screen display. For situations such as operating room due to the requirement of sterile environment.





Trapezoid Imaging

Effectively expand the image display range and improve the overall scanning efficiency.





Needle Enhancement

Through the compound processing of the acoustic beam, the needle body and needle tip are continuously and clearly displayed to avoid biopsy errors.





Biopsy

Equipped with a professional biopsy adapter, which can adjust multiple angles for high accuracy.



Explore More Application Scenarios

- Useful for diagnosis in the operating room and real-time monitoring of biopsy processes, wireless data transmission, whole device waterproof to meet aseptic requirements.
- Applied in ward rounds to judge prognosis effect and outpatient examination where traditional equipment is too big to use.
- Suitable outside the hospital, for emergency treatment and sport injuries and other complex applications. It is handy and easy to use.
- Professional medical training tool, available for medical students to carry out medical teaching in theory and practice closely to reality.
- Home use, can be equipped with professional guiding software, so that people can use it at home and constantly monitor one's health.









Operating Room Needle Guidance Pain Treatment











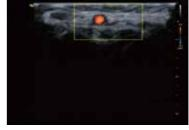




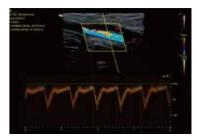





Shoulder Pain Treatment



▲ Radial Artery



 Flow Volume Measurement



Originality in Design and Simplicity





Wireless

VINNO Wireless Technology offers the absolute freedom to scan patients anywhere.





Touch Operation

System software integration of fast gesture operation function, convenient and quick touch operation experience.





Light and Convenient Design

Whole device light enough to easy operate for a long time.





Ergonomic Design

Whole body material using matte texture, slim girth design for easy handling.





Ease of Connection

Suitable for Android tablets and phones.





Simplicity of Operator

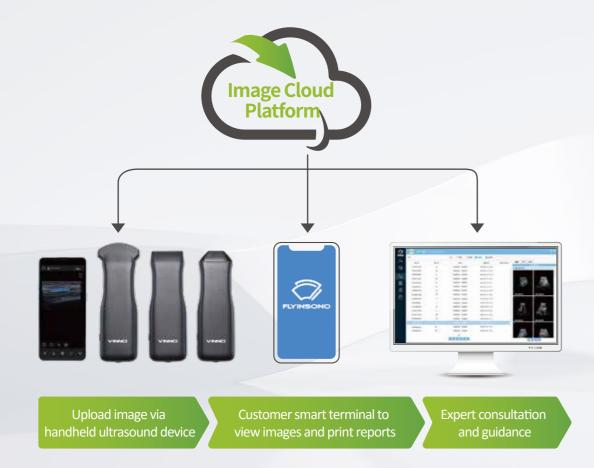
One button trigger, simple and efficient, easy for all users.





VINNO P 3C VINNO P 2P VINNO P 7L **Convex Array Probe Linear Array Probe Phased Array Probe** • VAS • ABD Cardiac • ABD • GYN MSK • UR SMP Lung FAST • Lung • Lung FAST

Remote Ultrasound Solutions

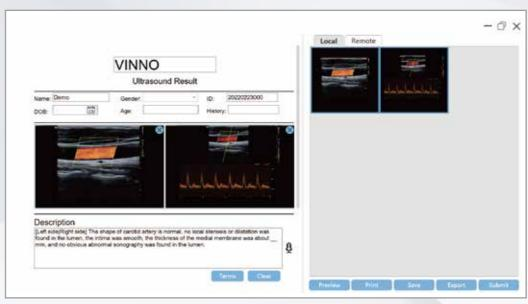


Remote Online Software Version Update

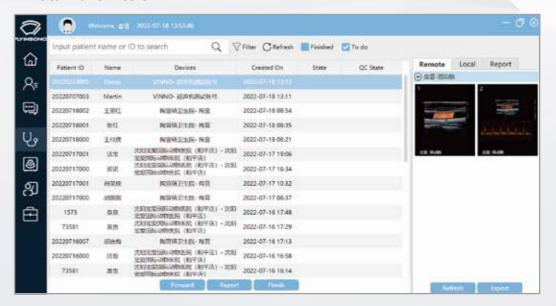
When the current software version requires update, the user can directly click on the "About" interface of the application software after the smart terminal is connected to the Internet.



Remote Editing to Generate Graphic Reports



Data Transmission



VINNO P Series Accessories

We've designed the accessories with protection and easy-to-use in mind. The customized versatile probe storage box, light backpack and robust suitcase offer a highly mobile wireless ultrasound solution with high-level protection to carry around. The durable and easily maneuverable tablet stand and tablet cart simplify plenty of tasks with hands-free experience. The 3rd party disinfectant and wipes offer an easy-to-use and effective sterilization option.











